
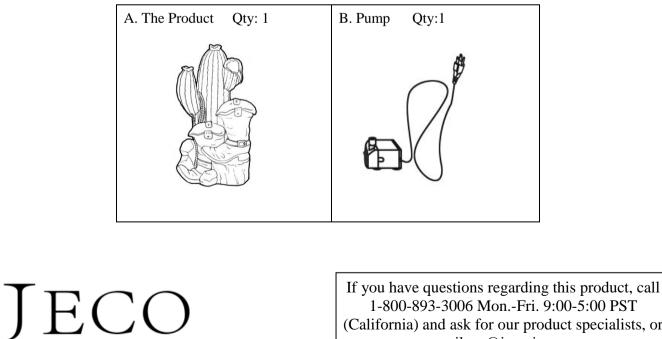
Thanks for shopping with Jeco[®] Cactus and Boot Fountain SKU# FCL178 / 15030220



Parts List:

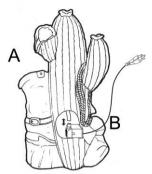


1-800-893-3006 Ontario, CA 91761 Made in China

1-800-893-3006 Mon.-Fri. 9:00-5:00 PST (California) and ask for our product specialists, or e-mail: cs@jeco-inc.com See many more products on the Internet! www.jeco-inc.com

To Assemble:

Step 1: Attach the pre-assembled water hose from the back of the Product (A) to the pump (B), making sure to connect the hose to the pump securely.

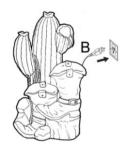


Step 2: Fill the boot basin (A) with clean water, making sure the pump (B) is fully submerged.

Note: The maximum water level should be approximately 1.2 inches below the top edge of the boot basin (A).



Step 3: Finally, connect the plug of pump (B) to a GFCI outlet.WARNING: Always disconnect the pump (B) before placing your hands in the water.



CARE AND MAINTENCE

- To eliminate the possibility of water damage to areas around the fountain, check for leaks and excessive splashing after the initial set up of the fountain. It is highly recommended this fountain be placed in an area where it cannot be damaged.
- Do not leave the fountain running for extended periods of time when no one is present to observe the performance.
- Check the area around the fountain on a regular basis to ensure there is no leakage.
- Do not attend to attempt to move fountain once filled with water.